

All trim is to be cut to fit on site. Construction is 3/4" plywood, with front edges finished. Handles to be chosen Final door styles to be chosen. Door fronts are solid wood raised panels in specified species. Door hinges are concealed, self-closing. Drawer glides are side mounted. .75" PLYWOOD CONSTRUCTION 22.5" -W/FINISHED FRONT EDGES SEE TRIM DETAIL SOLID WOOD RAISED PANEL DRAWERS AND DOORS SELF-CLOSING CONCEALED HINGES 12,2511 ,511 PLY BACK 0,7511-REMOVABLE ,2511 PLYWOOD BACK 2511 17.5" 78,511 FINISHED HEIGHT HEAVY DUTY ROLLER BEARING 0.25" 🕹 DRAWER SLIDES 6,5" Œ DOVETAIL JOINTS 0.25" -AT DRAWERS 7,25" .75"X6" WOOD 9,25" Œ BATTENS 0.25" -7.7611 0,25" -9.75" .5" PLYWOOD BACK VERIFY HARDWARE 211 ADJUSTABLE NYLON GLIDES .75" X 3.5" WOOD BATTEN 19.511 SECTION A 1,511 = 11-011

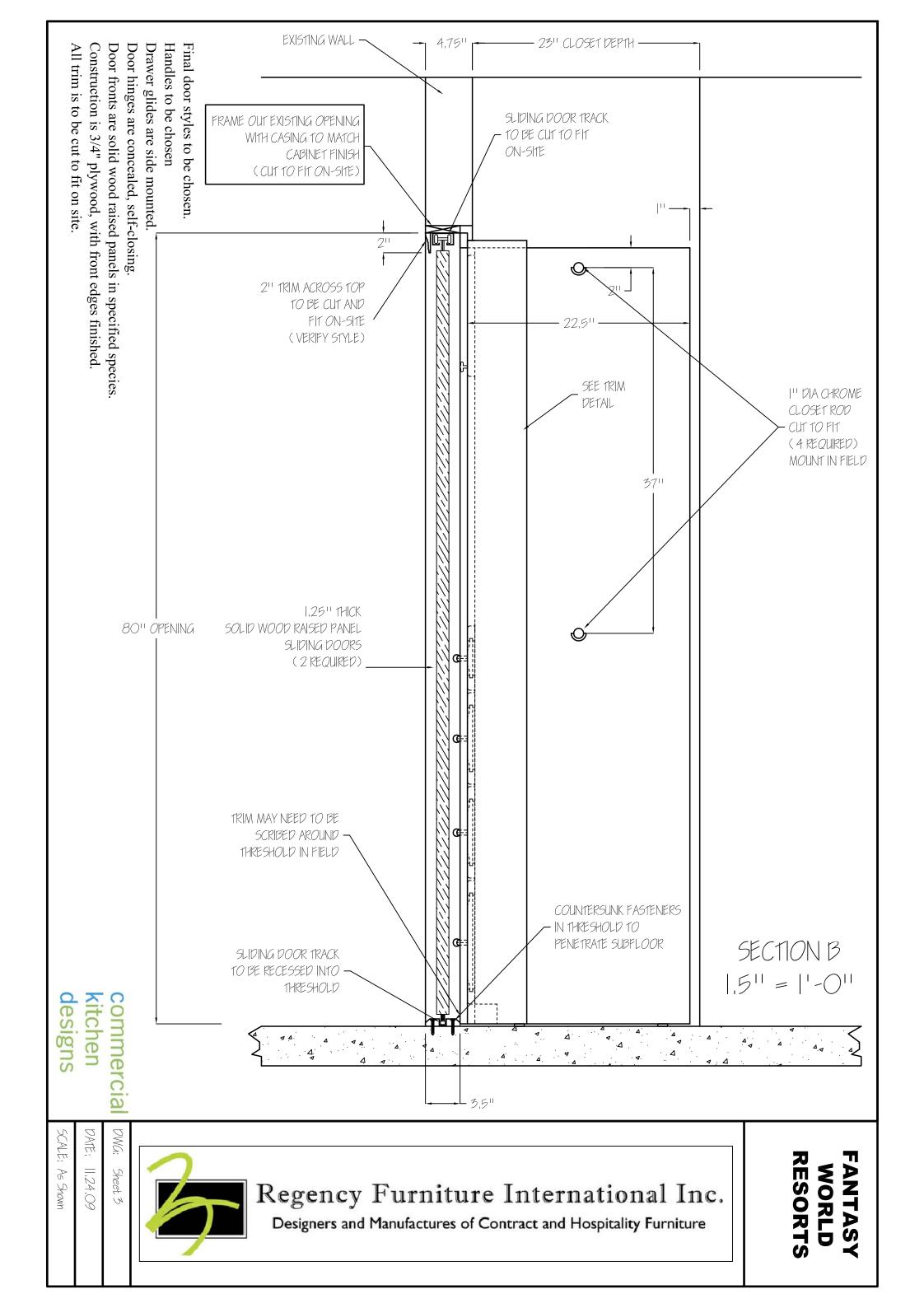
DATE: 11.24.09

i: Sheet2

Regency Furniture International Inc.

Designers and Manufactures of Contract and Hospitality Furniture

FANTASY WORLD RESORTS



2" 1RIM ACROSS 10P TO BE CUT AND · 70,25" FINISHED OPENING -FIT ON-SITE SLIDING DOOR (VERIFY STYLE) TRACK FULL LENGTH **-** |5,375" **-**- |5,375^{||} -2511 78.5" CABINET I'' DIA CHROME 80" FINISHED CLOSET ROD OPENING CUT TO FIT (4 REQUIRED) MOUNT IN FIELD 1,25" 1HICK SOLID WOOD RAISED PANEL SLIDING DOORS (2 REQUIRED) SLIDING DOOR DOOR 1RIM 10 ELEVATION A TRACK FULL LENGTH BE CUT AND FIT ON-SITE MOUNTED ON ,75" X 6" (VERIFY STYLE) 7511 = 11-011 SOLID WOOD THRESHOLD

FANTASY WORLD RESORTS

> Inc. Contract and Hospitality Furniture International Furniture Manufactures of Designers and Regency

Final door styles to be chosen.

Handles to be chosen

Drawer glides are side mounted.

Door hinges are concealed, self-closing.

Door fronts are solid wood raised panels in specified species.

Construction is 3/4" plywood, with front edges finished.

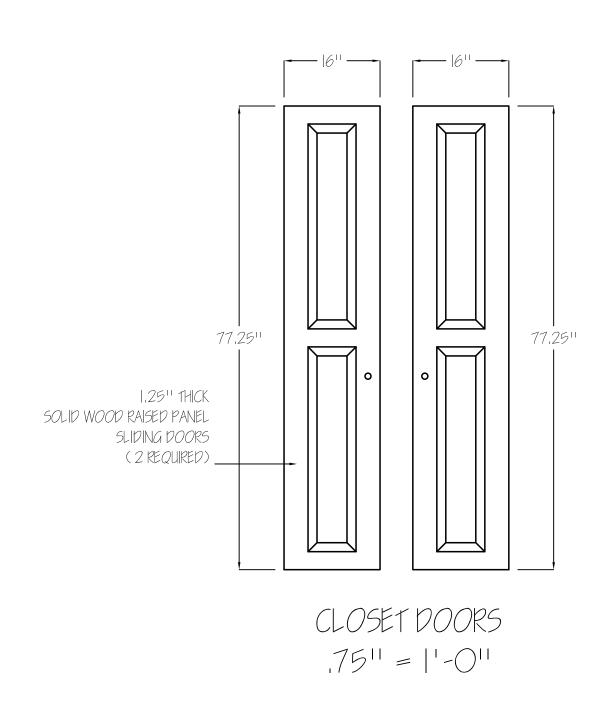
All trim is to be cut to fit on site.

commercial kitchen designs

DWG: Sheet 4

DATE: 11.24.09

SCALE: As Shown



SHIPPED SEPARATE AND CUT TO FIT ON SITE 78,51 .75" SOLID WOOD BOARD STOCK 8011 TRIM DETAIL 7511 = 11-011

ALL PIECES TO BE

Final door styles to be chosen.

Handles to be chosen

Drawer glides are side mounted.

Door hinges are concealed, self-closing.

Door fronts are solid wood raised panels in specified species.

Construction is 3/4" plywood, with front edges finished.

All trim is to be cut to fit on site.


A - .75" X 6" X 42" (| EA) B - .75" X 3" X 96" (2EA) C - .75" X 6" X 96" (2EA)

D - .75" X |.5" X 42" (|EA)

commercial kitchen designs

FANTASY WORLD RESORTS

International Inc. Contract and Hospitality Furniture Furniture Designers and Manufactures of Regency



DWG: Sheet 5

DATE: 11.24.09

SCALE: As Shown